

Technical Support and E-Warranty Certificate www.vevor.com/support

WOODEN WORKBENCH PRODUCT MANUAL

We continue to be committed to provide you tools with competitive price. "Save Half", "Half Price" or any other similar expressions used by us only represents an estimate of savings you might benefit from buying certain tools with us compared to the major top brands and doses not necessarily mean to cover all categories of tools offered by us. You are kindly reminded to verify carefully when you are placing an order with us if you are actually saving half in comparison with the top major brands.



WOODEN WORKBENCH

MODEL:YH-WB028



NEED HELP? CONTACT US!

Have product questions? Need technical support? Please feel free to contact us:

CustomerService@vevor.com

This is the original instruction, please read all manual instructions carefully before operating. VEVOR reserves a clear interpretation of our user manual. The appearance of the product shall be subject to the product you received. Please forgive us that we won't inform you again if there are any technology or software updates on our product.

Thank you for purchasing the Wooden workbench from VEVOR. Every effort has been made to ensure the accuracy of the information in this product manual.

COMPLIANCE STATEMENTS

Use of Trademarks, Registered Trademarks, and other Protected Names and Symbols.

This manual may make reference to trademarks, registered trademarks, and other protected names and/or symbols of third-party companies not related in any way to vevor. Where they occur these references are for illustrative purposes only and do not represent an endorsement of a product or service by vevor, or an endorsement of the product(s)to which this manual applies by the third-party company in question. Regardless of any direct acknowledgment elsewhere in the body of this document, vevor hereby acknowledges that all trademarks, registered trademarks, service marks,and other protected names and/or symbols contained in this manual and related documents are the property of their respective holders.

RECOMMEND

This product is a foldable workbench. It can be used without installation. It can be quickly folded and opened for easy operation and storage. The Clamp dog and Quick-clip clamp are used to meet the different needs of users. The Support arm helps the product build a larger platform and expand the scope of use.

WARNING STATEMENTS



Warning–To reduce the risk of injury, user must read instruction manual.





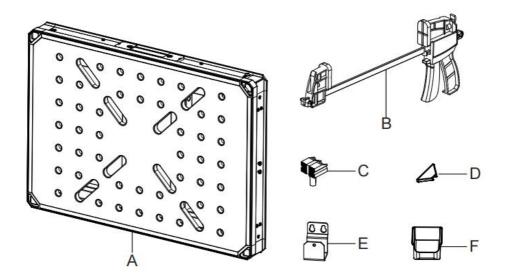
Pinch points

Warning Statements

Read this material before using this product. Failure to do so can result in serious injury.

- Make sure that you Use step this product according to the instructions.
- This product is not a toy . Do not allow children to play with or near this item
- Do not exceed the weight capacity of this product. Overloading this product might result in injury or property damage. This product can support the following weight:Static Load:454kg
- For safe and efficient use, please ensure that the Wooden workbench is placed horizontally.
- Pull out the pin to unlock the support foot, Spread the support foot and fix it with diagonal brace.
- During product folding and unfolding, prevent hands from being pinched.
- Before use, ensure that the workbench is firmly fixed and operate the product on a flat and horizontal surface.
- Use as intended only.
- Inspect before every use; do not use if parts are loose or damaged.

SAVE THIS MANUAL



COMPONENT LIST

- A. Work stand (1 pc)
- B. Quick-clip clamp (2 pcs)
- C. Clamp dog (4 pcs)
- D. Joiner (2 pcs)
- E. Support arm (2 pcs)
- F. Plastic tool box (3 pcs)

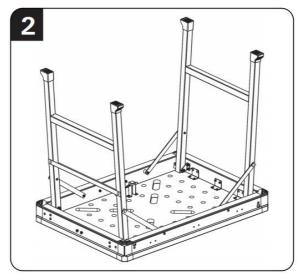
PRODUCT PARAMETER

Name:	Wooden Workbench
Model:	YH-WB028
Static Load:	454 kg
Desktop Panel Thickness:	18 mm \pm 0.5 mm
Maximum Height:	735 mm \pm 10 mm
Maximum Desktop Size:	598 x 845 mm \pm 10 mm
Collapsed Size:	845 x 600 x 90 mm \pm 10 mm
Package Size:	915 x 665 x 115 mm \pm 10 mm
Weight:	N.W.:13.3 kg G.W.:16.2 kg

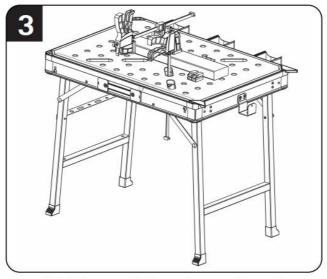
USE STEPS



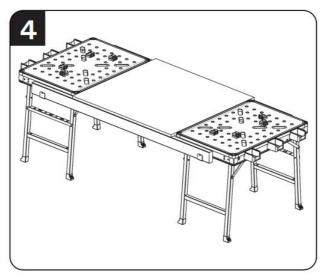
Before using, check that the table is horizontal to use as a work bench, pull out the lock pin to open the leg.



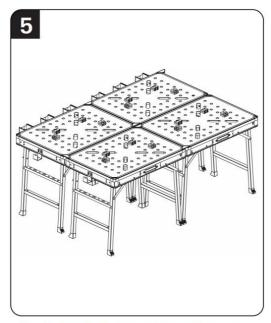
Hold the four connect bar in place.



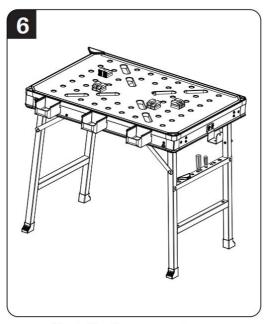
Quick clamps and clamp dogs can be used collaboratively.



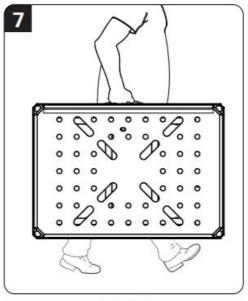
2x4 support arms that transform 2 sawhorses into a solid jobsite table.



If desired, multiple units can be locked together side by side or end to end with the enclosed joiners.



Use tool box for accessory storage.



Easy to carry.

Maintenance:

Do not use the product if it is damaged in any way.

Clean and store:

Clean with a clean dry or slightly wet cloth, do not use detergent or corrosive chemicals.

It should be stored in a dry place and can not be used by unauthorized persons.

Limitation of Liability

In no event shall the liability of vevor (or their officers, directors, employees or agents) for any damages (whether direct or indirect, special, punitive, incidental, consequential, or otherwise), loss of profits, loss of business, or any pecuniary loss, arising out of or related to the use of the product exceed the actual price paid for the product. Some states do not allow the exclusion or limitation of incidental or consequential damages. If such laws apply, the limitations or exclusions contained in this statement may not apply to you.

Address: Baoshanqu Shuangchenglu 803long 11hao 1602A-1609shi

Shanghai

Imported to USA: VEVOR STORE INC, 9448 RINCHMOND PL #E RANCHO CUCAMONGA, California, 91730 United States of America



Pooledas Group Ltd Unit 5 Albert Edward House, The Pavilions Preston, United Kingdom



SHUNSHUN GmbH Römeräcker 9 Z2021, 76351 Linkenheim-Hochstetten, Germany

Made In China



Technical Support and E-Warranty Certificate www.vevor.com/support